

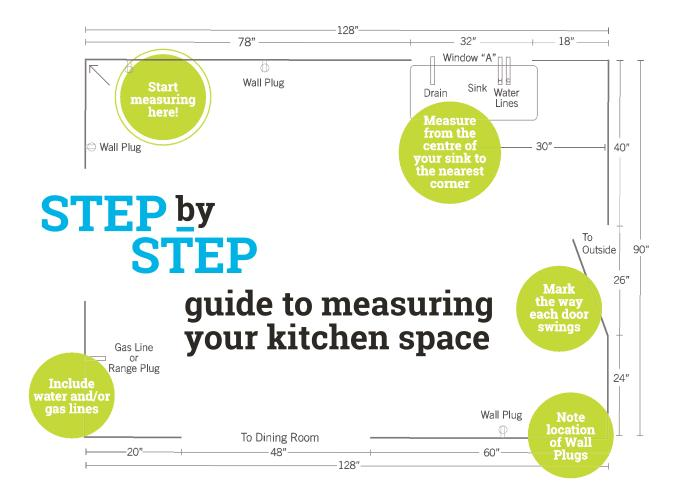
cabinets to go



Come with a vision, leave with a kitchen



In-Stock program for do-it-yourself home owners, renovators & contractors



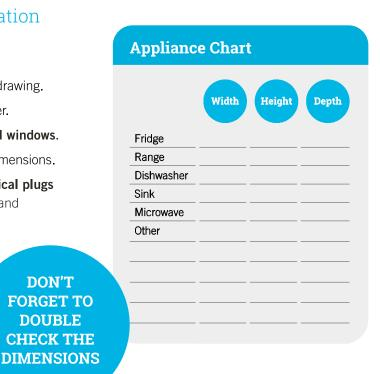
DON'T

FORGET TO

DOUBLE

Include ALL the following information on the Grid Sheet provided

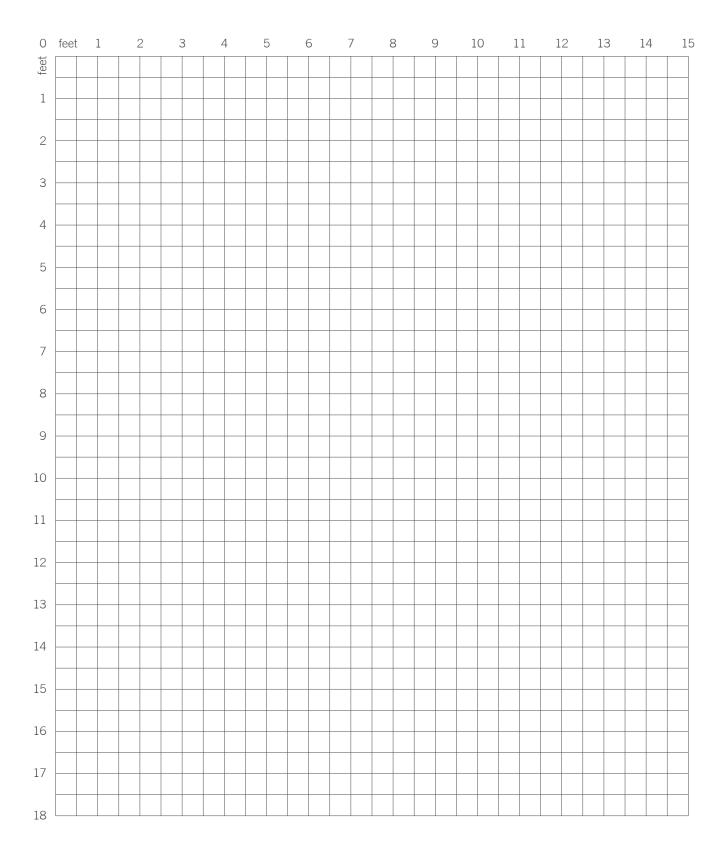
- Start measuring from the corner shown in the drawing.
- Measure total length of all walls corner to corner.
- 3. Indicate the location and sizes of the **doors and windows**.
- 4. Include individual corner to window/door sill dimensions.
- 5. Indicate door swings and location of the electrical plugs and the center line of sink. Include waterline and floor drain locations.
- 6. Confirm the room height and location of drop ceiling and bulk heads.
- 7. Indicate **appliance locations** and sizes.
- 8. Double check all the dimensions individual and totals.
- 9. Take photos with your cell.






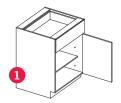
It is now time to build your kitchen with all of the gathered information and measurements.





PRODUCT list





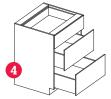
B9, B12, B15, B18, B21



B24-2, B27, B30, B33, B36



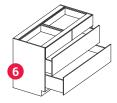
BCL4218, BCR4218



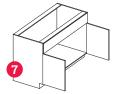
BD153V, BD213V



BD184V, BD244V



BD304S

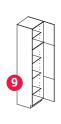


SB24-2, SB30, SB33, SB36

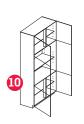


BCCQ33FH, BCCQ36FH





T182484



T2484-2, T3084

The freedom to bring your style home. This guide provides you with a wide variety of our ready to install cabinetry. We make it easy to bring functional and stylish storage into your space.

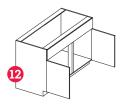
WARRANTY

We offer a one year manufacture defects warranty on all of our in-stock cabinets.

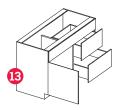




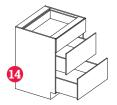
V12, V15, V18



SV24-2, SV27, SV30, SV33, SV36



SVDR30, SVDL30, SVDR36, SVDL36



VD123V, VD153V, VD183V



VWF13.524



VWWM2433-2



Corner and "T" Moulds

Crown Moulding

Cutlery Tray

Hardware

Light Valance

Panels

Round Waste Bin

Screws and Washers

Spice Tray

Spin Trays Pie cut

Towel Rod

Tray Dividers

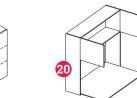




WA2430



W930, W1230, W1530, W1830, W2130



WCC2130



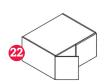
WM2430-15, WM2730-10.5



W3013.5, W3315, W3615, W2418-2, W3018, W3318, W3024, W3324, W3624, W2430-2,

W3330, W3630





W3315.524 W3615.524



Assembled & ready to install





Our Canadian made cabinets are both doweled and glued, with boxes and drawer boxes constructed of cabinet grade white melamine. Cabinets come with upgraded full extension drawer box system complete with soft close hardware on both doors and drawer boxes.



Fully assembled. Ready to install. Next day pick up.



Our team of designers are here to assist you with your design and layout.



STORE HOURS:

Monday-Friday, 8:30 am - 4:30 pm

WAREHOUSE HOURS FOR PICKUP:

Monday-Friday, 9:00 am - 4:00 pm

DELIVERY SERVICE AVAILABLE